



E and All Mark

Information Guide







Contents

Mask Guidelines	3-4
Kobe Tour Reception	5
Kobe Tour A	6-7
Kobe Tour B	8-9
Kobe Tour C	10-11
Portopia Map	12
Japanese Food & Shopping Options	13
Shuttle Bus to/from Portopia Hotel	14
Train Access to Portopia Hotel	14
Bus Access to/from KIX / ITM Airport	15-16
Commuting Information	17
Delegate Dance	18
Useful Japanese Phrases	19
Kobe City University of Foreign Studies Goods	20-21

Emergency Contacts

Ambulance	119
Police operator	110
Portopia Hotel	078-302-1111

Information Desk (Location: B1F)

November 24th, Thursday November 25th, Friday November 26th, Saturday 12:00-15:00 & 16:30-20:00 11:30-15:00 & 18:00-21:30 11:30-14:30 & 17:00-20:30

2

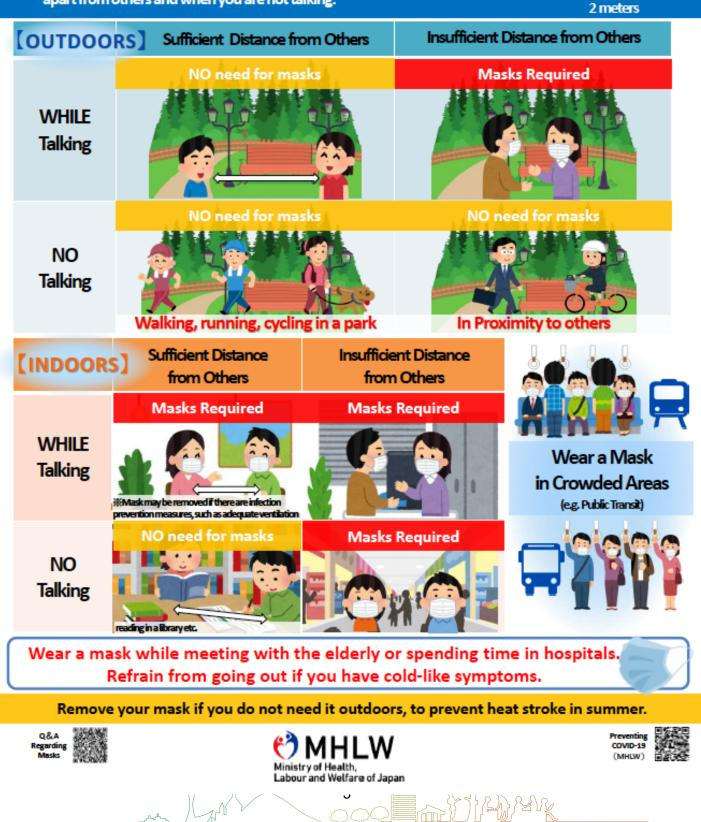
M

ટ્યાર્ટ્સ

Prevention measures against COVID-19 COVID-19 Mask Use in Community Settings

Approximately

- It is important to wear a mask as a basic prevention measure against COVID-19. Your action will protect everyone's health.
- You do not need to wear a mask outdoors when you are approximately 2 meters apart from others, or when you are not talking at a distance of less than 2 meters.
- You do not need to wear a mask indoors when you are approximately 2 meters apart from others and when you are not talking.



Request from the government to reduce risk of transmission in restaurants

Wear your mask when not eating



Thank you for your cooperation.



STOP





Kobe Tour Reception

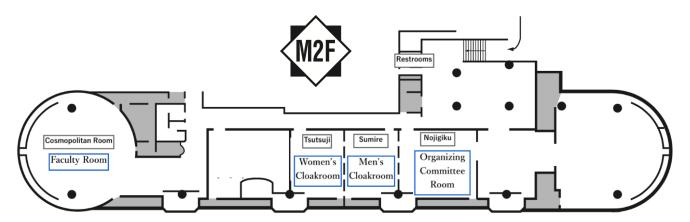


Reception Counter: In front of the World Clock



Gathering spot: B1

Baggage Storage & Changing Rooms (November 20th Only) If you want to place your baggage or change your clothes, please go to the rooms called Sumire (すみれ) or Tsutsuji (つつじ) on the second floor. Sumire is for men, and Tsutsuji is for women. They are open from 9 a.m.



5

Tsutsuji

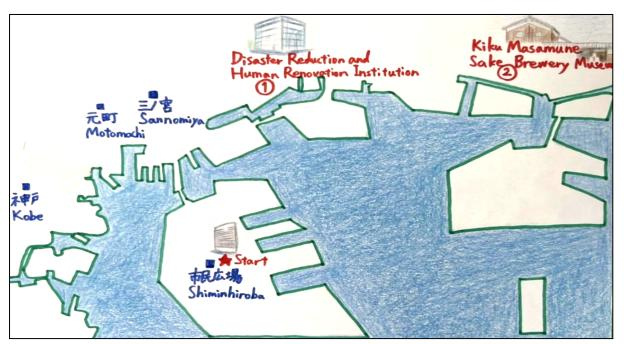




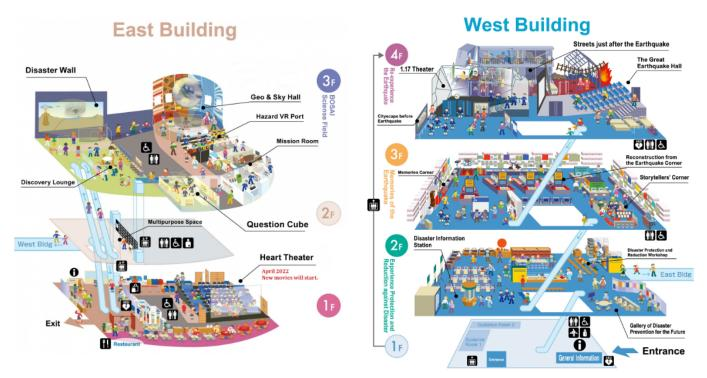
Sumire

Kobe Tour A

Tour route



Disaster Reduction and Human Renovation Institution



Precautions !

- Eating and drinking are prohibited except in the museum's restaurants
- Photography is prohibited in some areas of the museum
- No re-entry to the museum

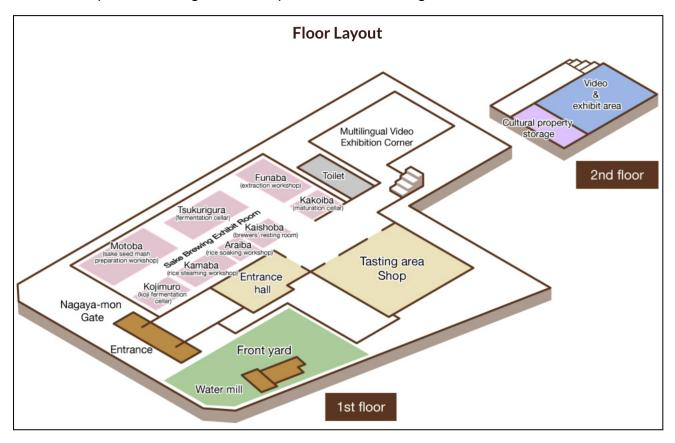


Kiku Masamune Sake Brewery Museum

Tour route

We will be divided into two groups.

- Group 1: ① Sake Brewing Exhibit Room \rightarrow ② Tasting area / Shop
- Group 2: (1) Tasting area / Shop \rightarrow (2) Sake Brewing Exhibit Room



Precautions !

- In the 1F exhibit room, exhibiting materials are available in English (read from the QR code on the board).
- Please refrain from passing drinks around with friends to avoid spreading COVID-19.

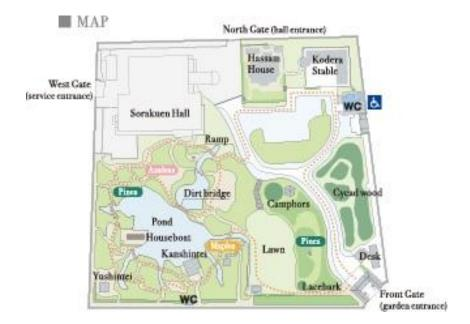


Kobe Tour B

Tour Route



Sorakuen Garden



8


L Sale

Precautions !

• Do not enter Sorakuen Hall.

Kitano Meister Garden

Recommended Workshops / Shops / Foods



Precautions!

- When you want to participate in a workshop, ask KCUFS volunteers.
- You may not be able to participate in some workshops because it might be crowded on Sunday.
- If you participate in a workshop, you must pay the charge by yourself and pay attention to the time (departure time is 16:00 sharp).

Kobe Tour C

Tour Route







Ikuta Shrine

Nankin-machi

}}sir

Precautions!

Please be reminded to go back to the bus by 3:20 p.m.



Kobe Port Earthquake Memorial Park / Meriken Park





At 5:46 a.m. on January 17, 1995, a magnitude 7.3 earthquake struck Awaji Island, Hyogo Prefecture near Kobe City.



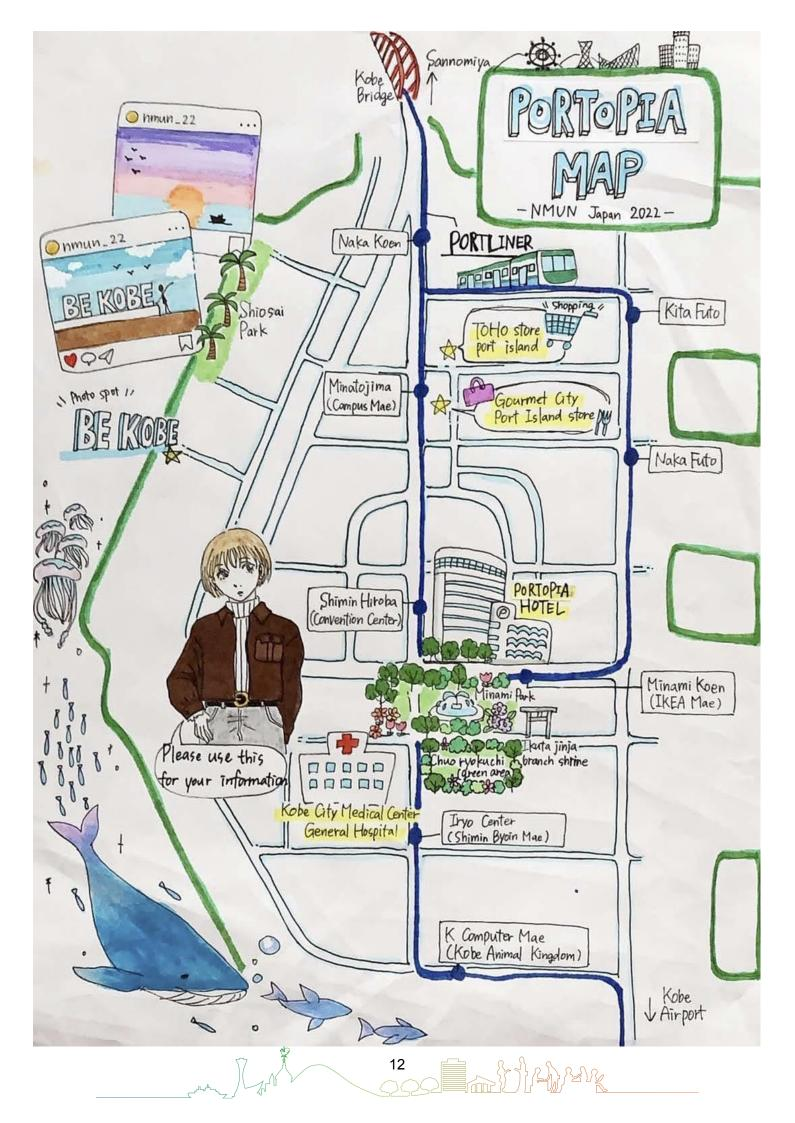
The earthquake resulted in many fires, which caused 6,434 deaths, 3 people missing, and 43,792 injured.



Volunteers rushed to the area from all over Japan in response to the earthquake, and a total of approximately 1.37 million volunteers worked in the year following the earthquake. As a result, 1995 is widely recognized as the "first year of volunteerism" because of the importance of disaster relief volunteers.

As an earthquake-prone country, Japan is committed to disaster prevention, and it is customary for children to participate in annual evacuation drills at elementary, junior high, and high schools.

For more information, please look at these websites. https://www.bousai.go.jp/kyoiku/fukko/shisai/hanshin_awaji_en.html https://www.dri.ne.jp/en/ https://www.japantimes.co.jp/news/2022/01/17/national/kobe-quake-anniversary/ https://www.kobe-np.co.jp/rentoku/sinsai/map/#img0003kt (Digital map with pictures)



Japanese Food & Shopping

Tare-Yakiniku Buta-Sen Sannomiya

(https://www.butasen.com/english.html)

(The second store: 078-381-7175)

- Hours open: 17:00-2:00
- Access:
 - A minute's walk from Sannomiya Station West Exit 3, Kobe Seishin-Yamate Line
 - A two minutes' walk from Kobe-Sannomiya Station West Exit, Hankyu Kobe Main Line / Kobe High-Speed Line
 - A four minute's walk from Sannomiya Station JR Exit, JR Kobe Line
 - A five minutes' walk from Kobe-Sannomiya Station B9 Exit, Hanshin Main Line
- Credit Cards are accepted. (VISA, Mastercard, JCB, AMEX)
- E-money accepted as well. (transport IC card, Rakuten Edy, nanaco, WAON, iD, QUICPay)





Vegetarian, Vegan, Halal

- Yidaki Cafe
 - http://yidakicafe.blog.fc2.com/
- Hours open
 - open 11:00 close 21:00 (Last Order 20:30)
 - Closed on Thursdays
- Address
 - 2F Kobe Daiei Building, 3-6-6 Sannomiya-cho, Chuo-ku, Kobe-city, Hyogo.

Supermarket

- Gourmet City Port Island Store
 - https://www.daiei.co.jp/stores/d0343/
- Business Hours
 - Grocery: 8:00 23:00
 - Clothing: 10:00 20:00
 - Drugstore: 10:00 19:00
- Access
 - 3 minutes walk from Minatojima Station on the Portliner



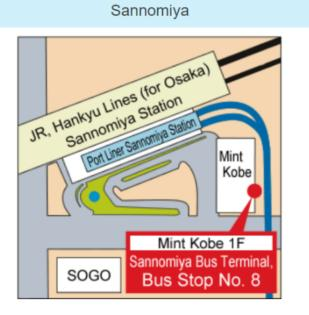






Free Shuttle Bus to & from Portopia Hotel

Access



[<u>Timetable</u>]

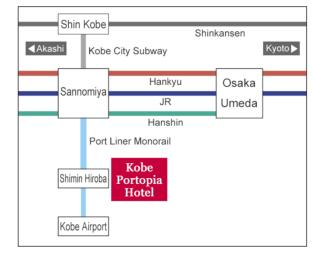
	Hotel ⊧ Sanno	omiya/Shin Ko	obe
《About 2	20min to Sanno	omiya, 30min to	Shin Kobe》
7		20	40
8	00	20	40
9	00	20	40
10	00	20	40
11	00	20	40
12	00	20	40
13	00	20	40
14	00	20	40
15	00	20	40
16	00	20	40
17	00	20	40
18	00	20	40
19	00	20	40
20	00	20	40
21	00	20	40
22	00		

- The hotel shuttle bus is free of charge.
- In the event that maximum capacity is reached, please wait for the following bus.
- Travel time may take longer than indicated on the timetable due to factors such as traffic congestion, etc.
- Reservation of the shuttle bus is unavailable.
- Passengers will be boarded according to the seating order in the waiting area.

Train Access to & from Portopia Hotel

14

- Portliner can be taken from
 - Bullet Train (Shinkansen) @ Shin-Kobe -> transfer in Sannomiya -> Shimin-hiroba (22 min)
 - Commuter Train (JR, Hankyu, Hanshin, Kobe City Subway) @ Sannomiya -> Shimin-hiroba (13 min)
 - Kobe Airport -> Shimin-hiroba (8 mins)



(Access)

Bus Access to / from KIX / ITM Airport from Sannomiya



- Kansai International Airport ↔ Sannomiya about 65 minutes
- Osaka (Itami) Airport ↔ Sannomiya about 40 minutes
 - The airport limousine stop is a short walk from the hotel shuttle stop (Mint Kobe building) and Sannomiya Station

15

Bus Stop to Airport (KIX/ITM)



Ticket Vending Machine in Sannomiya



To KIX One way: 2000 yen Round Trip: 3300 yen (30 days valid) 65 minutes

To ITM One way: 1070 yen No tickets for Round Trip 40 minutes

Bus Timetable

	Το ΚΙΧ	{	
4	4:40		
6	6:05	6:30	
7	7:00	7:20	7:40
8	8:00		
9	9:00		
10	10:00		
11	11:00	11:40	
12	12:20		
13	13:20		
14	14:40		
16	16:40		
17	17:20	17:50	
18	18:20		
19	19:20	19:40	
20	20:00	20:30	

	Το ΙΤΜ					
5	5:50					
6	6:10	6:35				
7	7:00	7:30				
8	8:00	8:30				
9	9:15					
10	10:45					
11	11:05	11:45				
12	12:15	12:45				
13	13:15	13:45				
14	14:15	14:45				
15	15:30					
16	16:15	16:40				
17	17:05	17:25	17:50			
18	18:10	18:35				
19	19:05					

https://www.okkbus.co.jp/en/timetable/KB/ https://www.okkbus.co.jp/en/timetable/B/

* Listed times are shared on weekdays and Saturdays, Sundays and holidays.

* Delays may occur due to road conditions, etc., so please allow for extra time for arrival to the airport





Commuting Information

Port Liner Stations: Map

P01 Sannomiya	Time table			Sannomiya Station ↔ Kobe Airport Station Sannomiya Station → Via Kita Futo → Sann	
P02 Boeki Center	Time				
	table				
P03 Port Terminal	Time table				
	1				
P04 Naka Koen	Time table	•	PL09	Kita Futo	Time table
				 Image: A set of the set of the	
P05 Minatojima (Campus Mae)	Time table		PL08	Naka Futo (XEBEC HALL Mae)	Time table
	1				
P06 Shimin Hiroba (Convention Center)	Time table	×	PL07	Minami Koen (IKEA, Kobe Children's Hospital Mae)	Time table
PO7 Iryo Center (Shimin Byoin Mae)	Time table				
POB Keisan Kagaku Center (Kobe Animal Kingdom, Fugaku Mae)	Time table				
	-1				
P09 Kobe Airport	Time table				

General Taxi Fares in Kobe

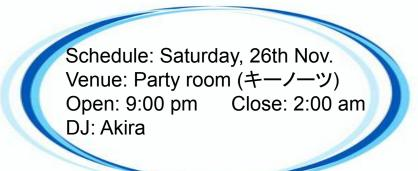
	Distance-based	First Ride Fare	660 yen up to 1.5 km
Standar d car	fare	Additional Fare	80 yen for every 230 m thereafter
	Time-and-Distance Fare	e 80 yen added for every 1 minute and 25 secon	

How to Ride the City Bus

- On the Kobe City Bus, please board through the rear door and get off through the front door. Take a fare ticket when you board the bus.
- Pay your fare when you get off the bus. Put your ticket and coins in the fare box when you get off.
- Fares are set (Adults: JPY 210) in the city center, or calculated by distance in the suburbs. Busses cannot change large bills, please bring coins



Delegate Dance





Required for entry

- Name Badge to enter the event hall
- A digital copy of your ID for age verification

Payment

• Cash only

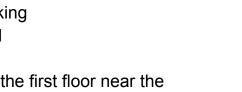
Drink Menu

Alcoholic drinks (¥1,000)

- o Cassis / Gin / Whisky / Vodka
- Kobe Wine Cooler (original cocktail) = Our Planet
 - Kobe wine (white), Lemon juice, Blue Curacao Syrup, Soda water
- Soft drinks (¥500)
- Orange Juice / Ginger Ale / Cola / Soda
- Shirley Temple (original cocktail) = Love & Peace
 - Grenadine Syrup (pomegranate), Orange Juice, Ginger Ale

Precautions

- No smoking in the venue
- Drinking age is over 20 years old
- A smoking room is located next to the elevators on the 1st floor
- Masks are recommended except when drinking
- Bringing in alcoholic beverages is prohibited
- No eating or drinking outside the venue
- There is one restroom in the venue, one on the first floor near the elevators, and one near the lobby.



Useful Phrases in Japanese Stores

How to say in Japanese

J^A J

How to say in English

~はありますか?	\sim wa arimasuka?	Do you have ~?
これをお願いします。	Kore wo onegaishimasu.	This one, please.
すみません。	Sumimasen.	Excuse me.
これはいくらですか?	Kore wa ikura desu ka?	How much is this?
カードは使えますか?	Kahdo wa tsukaemasu ka?	Can I use a (credit) card?
レシートをお願いします。	Reshiito wo onegaishimasu.	I would like a receipt.
袋をください。	Fukuro wo kudasai.	I would like a plastic bag.
ありがとうございます。	Arigatou gozaimasu.	Thank you.
もっと大きなサイズは ありますか?	Motto ohkina saizu wa arimasu ka?	Do you have a bigger size?
別の色はありますか?	Betsu no iro wa arimasu ka?	Do you have this in another color?

19

Kobe City University of Foreign Studies Goods

Goods will be sold in front of Owada Hall (where lunch is served on the 23rd)

- November, 23rd from 12:00 13:00
- November, 26th from 16:00 20:00





21

J.S.N.



NMUN • JAPANKOBE2022



Not for sale

Author: Kano Miyazaki Lorena Sugiyama Design: Mizuho Hoka